Learn Actions To Take During Traffic Stop

Navigating a traffic stop can be a nerve-wracking experience, but it's essential to remain calm and composed to ensure a safe and positive outcome for both you and the officer. This comprehensive guide will equip you with the knowledge and strategies to handle traffic stops confidently and effectively.

Approaching the Traffic Stop

- Pull over promptly and safely: Turn on your hazard lights and signal lights and pull over to the side of the road in a well-lit area, if possible.
- Stay in your vehicle: Unless instructed otherwise by the officer, remain inside your car with your hands visible on the steering wheel.
- Turn off your engine: This shows the officer that you are not attempting to flee.
- Roll down your window: Allow the officer to see and communicate with you clearly.

Interacting with the Officer

- Be polite and respectful: Even if you believe the stop is unwarranted,
 it's crucial to maintain a professional demeanor.
- Provide your information: When asked, give the officer your license, registration, and proof of insurance.
- Ask for the reason for the stop: Politely inquire why you were pulled over.

- Avoid arguing: Contesting the traffic violation or arguing with the officer will only escalate the situation.
- Stay calm and cooperative: If you are uncomfortable with the officer's actions, remain calm and request a supervisor.

Understanding Your Rights


- You have the right to remain silent: You are not required to answer any questions beyond providing your name, address, and license information.
- You have the right to an attorney: You can have an attorney present during the traffic stop, but you are not required to have one.
- You have the right to refuse a search: You do not have to consent to a search of your vehicle or your person unless the officer has a warrant or probable cause.
- You have the right to a fair hearing: If you receive a citation, you have the right to challenge it in court.

Additional Tips

- Be aware of your surroundings: Pay attention to the officer's demeanor, the location of your vehicle, and any potential hazards.
- Record the interaction: If you have a dashcam or a cell phone,
 consider recording the traffic stop for documentation purposes.
- Know your local laws: Familiarize yourself with the traffic laws in your area to better understand your rights and responsibilities.
- Consider taking a defensive driving course: These courses can teach you safe driving techniques and help you avoid potential traffic

violations.

By understanding the appropriate actions to take during a traffic stop, knowing your rights, and following these tips, you can navigate these interactions confidently and safely. Remember, staying calm, cooperating with law enforcement, and exercising your rights are paramount to ensuring a positive outcome.



C.A.L.M: Learn 4 actions to take during a traffic stop.

★ ★ ★ ★ 5 out of 5


Language : English

File size : 3660 KB

Text-to-Speech : Enabled

Word Wise : Enabled






C.A.L.M: Learn 4 actions to take during a traffic stop.

★ ★ ★ ★ 5 out of 5
Language : English
File size : 3660 KB
Text-to-Speech : Enabled
Word Wise : Enabled





Unveiling the Profound Narrative of Frederick Douglass: An Odyssey of Courage and Emancipation

In the hallowed halls of American literature, the autobiography of Frederick Douglass stands as a timeless testament to the indomitable...



You Are Not Ruining Your Kids: The Reassuring Truth About Parenting in the Digital Age

Are you worried that your kids are spending too much time on their devices? Are you feeling guilty for not being able to pry them away from...